
JUNCTION BOXES

Europak





The lamppost junction box with **the largest capacity** (4 zones), specially designed for Smart Lighting, for posts with a min. inner diameter of 122mm⁽¹⁾.

Europak can connect up to 3 x 35mm² network cables and 5 lighting fixture cables (via the top).

An exclusive interface area to facilitate the connection of Smart City devices.

Patented hook system for DIN rails and terminals block: a unique modular design to adapt configurations and so answering numerous implementation needs.

Open sides and stiffened back to facilitate connection

Low cover easily fitted for secure maintenance of the connections.

Protective flexible cone, for the frontal insertion cower cables.

(1) For vertical rail (rail-C): min. int. Ø 124mm and inscribed square.

ADVANTAGES

The largest capacity on the market: 4 zones to facilitate the connection of Smart City devices.

Simple installation and maintenance: long high transparent cover for optimal view and direct access to protections. Central locking by 1/4 turn captive screw.

A modular and scalable junction box:

up to 3 adjustable DIN rails and a removable terminal block support that can be adjusted in height without tools (patented system).

TECHNICAL CHARACTERISTICS

Max capacity

- · Up to 3 network cables 5G35mm².
- Up to 5 lighting fixture cables (via the top), 3G2.5mm² rigid.

Enveloppe

- · Self-extinguishing polycarbonate.
- IP44(²) in accordance with IEC 60529 (open junction box: IP2X).
- · IK08 in accordance with EN 62262.
- · Class 2 (can also be supplied with insulated earth terminal).
- · -40°C to +130°C.

Product standards

• EN 61439-2.

Installation standards

· NF C17-200 and associated guides.

(2) Once installed in the lamppost.

- · Other colours : please consult us.
- · Available in transparent version.

Mounting

Fixing bracket 1 hook.

Standard colour

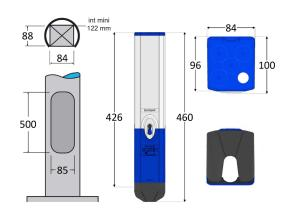
Possible vertical rail mounting with M6 screws.

Optional

• Terminal block: marking of the terminals to facilitate maintenance.

Deliverv

- Pre-wired with high-temperature silicone coated wires and crimped lugs.
- Supplied with configuration labels and cable clamp.





LIGHTING FIXTURE OUTPUT CABLES

Via the bottom (standard) or top (optional).



Main configurations

	Standard	Options		
		TET	Cable glands	
Via the BOTTOM	Possible*	-	-	
Via the TOP	1 cable (7 to 10mm - TET 7/10)	5 cables (7 to 10mm - 5xTET 7/10)	5 cables (6 to 12mm - 5xM20)	
		5 cables (10 to 14mm - 5xTET 10/14)	1 cable (9 to 17mm - 1xM25)	

*According to configurations.

INTERMEDIATE ZONE - Max. combinaisons recommeded

Max. number of	Bottom module only		
modules in protection zone	4		
protection zone	Top module only		
(W = 18mm)	4		

Usable width of the intermediate zone: 78mm.

CONNECTION - Integrated terminals and terminal blocks (non-exhaustive list)



BD2 terminal block 2 to 4 x 2 inputs 16mm²



BD3 3 inputs 16mm²



W 18.1mm

BD4 BC2 4 inputs 2 inputs







2 inputs

35mm²

W 14.4mm

BB3

SOGEKI

3 inputs 35mm² W 14.4mm

Main max. configuration

	≤ 16mm²	≤ 25mm²	≤ 35mm²
2 network cables	5 BD2 terminals max.	5 BC2 terminals max.	5 BB3 terminals max.
3 network cables	5 BD3 terminals max.	5 BC3 terminals max.	5 BB3 terminals max. *

Usable width of the connection zone: 78mm.

25mm²

W 11.7mm

Sogexi* > Lamppost base junction boxes > Europak

PROTECTIONS & DEVICES - Max. volume available (mm): W 78 x D75*

















FP, FN, FPN, F2P W 18/36mm

DPN, D2P W 18/36mm

ID DDR W 36mm

PFM, PFG W 18mm

IDIL-10, ST2 F W 28mm

wer supply 5V TNX W 28mm W 28mm

W 36 + 18n

Max. number of modules in protection zone	
(W = 18mm)	

Bottom module only 4 Top module only

Usable width of the protection zone: 78mm

*The maximum height depends on the number of DIN rails and the selected configuration.

INTERFACE ZONE - Available for connection devices





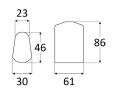


2BG1 terminal block W 15mm

Max. number of devices : depending on the configurations and elements to be connected - Consult u

Usable width of the interface zone: 74mm.

NETWORK CABLES





Main max. configurations

	4x 16mm²	5G 16mm²	4X 25mm²	5G 25mm²	4X 35mm²	5G 35mm²
2 cables	•	•	•	•	•	•
3 cables	•	•	•	•	•	••

^{*}Limit configurations : tight wiring: